ARM® Compiler Version 6.6

Migration and Compatibility Guide



ARM® Compiler

Migration and Compatibility Guide

Copyright © 2014-2016 ARM Limited or its affiliates. All rights reserved.

Release Information

Document History

Issue	Date	Confidentiality	Change
A	14 March 2014	Non-Confidential	ARM Compiler v6.00 Release
В	15 December 2014	Non-Confidential	ARM Compiler v6.01 Release
С	30 June 2015	Non-Confidential	ARM Compiler v6.02 Release
D	18 November 2015	Non-Confidential	ARM Compiler v6.3 Release
Е	24 February 2016	Non-Confidential	ARM Compiler v6.4 Release
F	29 June 2016	Non-Confidential	ARM Compiler v6.5 Release
G	04 November 2016	Non-Confidential	ARM Compiler v6.6 Release

Non-Confidential Proprietary Notice

This document is protected by copyright and other related rights and the practice or implementation of the information contained in this document may be protected by one or more patents or pending patent applications. No part of this document may be reproduced in any form by any means without the express prior written permission of ARM. No license, express or implied, by estoppel or otherwise to any intellectual property rights is granted by this document unless specifically stated.

Your access to the information in this document is conditional upon your acceptance that you will not use or permit others to use the information for the purposes of determining whether implementations infringe any third party patents.

THIS DOCUMENT IS PROVIDED "AS IS". ARM PROVIDES NO REPRESENTATIONS AND NO WARRANTIES, EXPRESS, IMPLIED OR STATUTORY, INCLUDING, WITHOUT LIMITATION, THE IMPLIED WARRANTIES OF MERCHANTABILITY, SATISFACTORY QUALITY, NON-INFRINGEMENT OR FITNESS FOR A PARTICULAR PURPOSE WITH RESPECT TO THE DOCUMENT. For the avoidance of doubt, ARM makes no representation with respect to, and has undertaken no analysis to identify or understand the scope and content of, third party patents, copyrights, trade secrets, or other rights.

This document may include technical inaccuracies or typographical errors.

TO THE EXTENT NOT PROHIBITED BY LAW, IN NO EVENT WILL ARM BE LIABLE FOR ANY DAMAGES, INCLUDING WITHOUT LIMITATION ANY DIRECT, INDIRECT, SPECIAL, INCIDENTAL, PUNITIVE, OR CONSEQUENTIAL DAMAGES, HOWEVER CAUSED AND REGARDLESS OF THE THEORY OF LIABILITY, ARISING OUT OF ANY USE OF THIS DOCUMENT, EVEN IF ARM HAS BEEN ADVISED OF THE POSSIBILITY OF SUCH DAMAGES.

This document consists solely of commercial items. You shall be responsible for ensuring that any use, duplication or disclosure of this document complies fully with any relevant export laws and regulations to assure that this document or any portion thereof is not exported, directly or indirectly, in violation of such export laws. Use of the word "partner" in reference to ARM's customers is not intended to create or refer to any partnership relationship with any other company. ARM may make changes to this document at any time and without notice.

If any of the provisions contained in these terms conflict with any of the provisions of any signed written agreement covering this document with ARM, then the signed written agreement prevails over and supersedes the conflicting provisions of these terms. This document may be translated into other languages for convenience, and you agree that if there is any conflict between the English version of this document and any translation, the terms of the English version of the Agreement shall prevail.

Words and logos marked with ® or TM are registered trademarks or trademarks of ARM Limited or its affiliates in the EU and/or elsewhere. All rights reserved. Other brands and names mentioned in this document may be the trademarks of their respective owners. Please follow ARM's trademark usage guidelines at http://www.arm.com/about/trademark-usage-guidelines.php

Copyright $\ensuremath{\mathbb{C}}$ 2014-2016, ARM Limited or its affiliates. All rights reserved.

ARM Limited. Company 02557590 registered in England.

110 Fulbourn Road, Cambridge, England CB1 9NJ.

LES-PRE-20349

Confidentiality Status

This document is Non-Confidential. The right to use, copy and disclose this document may be subject to license restrictions in accordance with the terms of the agreement entered into by ARM and the party that ARM delivered this document to.

Unrestricted Access is an ARM internal classification.

Product Status

The information in this document is Final, that is for a developed product.

Web Address

http://www.arm.com

Contents

ARM® Compiler Migration and Compatibility Guide

	Pref	ace			
		About this book	g		
Chapter 1	Con	figuration and Support Information			
	1.1	Support level definitions	1-12		
	1.2	Compiler configuration information	1-15		
Chapter 2	Com	nmand-line Options Comparison			
	2.1	Comparison of compiler command-line options in ARM Compiler 6 and ARM	Compiler		
		5	2-17		
	2.2	Command-line options for preprocessing assembly source code	2-23		
Chapter 3	Compiler Source Code Compatibility				
	3.1	Language extension compatibility: keywords	3-25		
	3.2	Language extension compatibility: attributes	3-27		
	3.3	Language extension compatibility: pragmas	3-28		
	3.4	Language extension compatibility: intrinsics	3-31		
	3.5	Diagnostics for pragma compatibility	3-34		
	3.6	C and C++ implementation compatibility	3-36		
	3.7	Compatibility of C++ objects	3-38		
Chapter 4	Migr	rating ARM syntax assembly code to GNU syntax			
	4.1	Overview of differences between ARM and GNU syntax assembly code	4-41		
	4.2	Comments	4-43		

4.3	Labels	4-44
4.4	Numeric local labels	4-45
4.5	Functions	4-47
4.6	Sections	4-48
4.7	Symbol naming rules	4-49
4.8	Numeric literals	4-50
4.9	Operators	4-51
4.10	Alignment	4-52
4.11	PC-relative addressing	4-53
4.12	Conditional directives	4-54
4.13	Data definition directives	4-55
4.14	Instruction set directives	4-56
4.15	Miscellaneous directives	4-57
4.16	Symbol definition directives	4-58

List of	Figures			
	Compiler	Migration and	Compatibility	y Guide

Figure 1-1	Integration boundaries in	ARM Compiler 6 1-	.13
riuui e i-i	IIILEUI ALIUIT DUUTTUATTES III :	ARIVI CUITIDITEI 0 1=	· 1 🔾

List of Tables

ARM® Compiler Migration and Compatibility Guide

Table 1-1	FlexNet versions	1-15
Table 2-1	Comparison of compiler command-line options in ARM Compiler 6 and ARM Compiler 5	2-17
Table 3-1	Keyword language extensions that must be replaced	3-25
Table 3-2	Support fordeclspec attributes	3-27
Table 3-3	Pragma language extensions that must be replaced	3-28
Table 3-4	Compiler intrinsic support in ARM Compiler 6	3-31
Table 3-5	Pragma diagnostics	3-34
Table 3-6	C and C++ implementation detail differences	3-36
Table 4-1	Operator translation	4-51
Table 4-2	Conditional directive translation	4-54
Table 4-3	Data definition directives translation	4-55
Table 4-4	Instruction set directives translation	4-56
Table 4-5	Miscellaneous directives translation	4-57
Table 4-6	Symbol definition directives translation	4-58

Preface

This preface introduces the ARM® Compiler Migration and Compatibility Guide.

It contains the following:

• About this book on page 9.

9

About this book

The ARM® Compiler Migration and Compatibility Guide provides migration and compatibility information for users moving from older versions of ARM Compiler to ARM Compiler 6.

Using this book

This book is organized into the following chapters:

Chapter 1 Configuration and Support Information

Summarizes the support levels, and locales and FlexNet versions supported by the ARM® compilation tools.

Chapter 2 Command-line Options Comparison

Compares ARM Compiler 6 command-line options to older versions of ARM Compiler.

Chapter 3 Compiler Source Code Compatibility

Provides details of source code compatibility between ARM Compiler 6 and older armcc compiler versions.

Chapter 4 Migrating ARM syntax assembly code to GNU syntax

Describes how to migrate assembly code from the legacy ARM syntax (used by armasm) to GNU syntax (used by armclang).

Glossary

The ARM Glossary is a list of terms used in ARM documentation, together with definitions for those terms. The ARM Glossary does not contain terms that are industry standard unless the ARM meaning differs from the generally accepted meaning.

See the ARM Glossary for more information.

Typographic conventions

italic

Introduces special terminology, denotes cross-references, and citations.

bold

Highlights interface elements, such as menu names. Denotes signal names. Also used for terms in descriptive lists, where appropriate.

monospace

Denotes text that you can enter at the keyboard, such as commands, file and program names, and source code.

<u>mono</u>space

Denotes a permitted abbreviation for a command or option. You can enter the underlined text instead of the full command or option name.

monospace italic

Denotes arguments to monospace text where the argument is to be replaced by a specific value.

monospace bold

Denotes language keywords when used outside example code.

<and>

Encloses replaceable terms for assembler syntax where they appear in code or code fragments. For example:

```
MRC p15, 0, <Rd>, <CRn>, <CRm>, <Opcode_2>
```

SMALL CAPITALS

Used in body text for a few terms that have specific technical meanings, that are defined in the *ARM glossary*. For example, IMPLEMENTATION DEFINED, IMPLEMENTATION SPECIFIC, UNKNOWN, and UNPREDICTABLE.

Feedback

Feedback on this product

If you have any comments or suggestions about this product, contact your supplier and give:

- The product name.
- The product revision or version.
- An explanation with as much information as you can provide. Include symptoms and diagnostic procedures if appropriate.

Feedback on content

If you have comments on content then send an e-mail to errata@arm.com. Give:

- The title ARM® Compiler Migration and Compatibility Guide.
- The number ARM DUI0742G.
- If applicable, the page number(s) to which your comments refer.
- A concise explanation of your comments.

ARN	I al	SO	wel	comes	general	suggestions	for	additions	and	improv	ements.
-----	------	----	-----	-------	---------	-------------	-----	-----------	-----	--------	---------

ARM also welcomes general suggestions for additions and improvements.	
Note	
ARM tests the PDF only in Adobe Acrobat and Acrobat Reader, and cannot guarantee the quality or represented document when used with any other PDF reader.	of the
represented document when used with any other ribri reader.	

Other information

- ARM Information Center.
- ARM Technical Support Knowledge Articles.
- Support and Maintenance.
- ARM Glossary.

Chapter 1		
Configuration and	Support	Information

Summarizes the support levels, and locales and FlexNet versions supported by the ARM $^{\circ}$ compilation tools.

It contains the following sections:

- 1.1 Support level definitions on page 1-12.
- 1.2 Compiler configuration information on page 1-15.

1.1 Support level definitions

This describes the levels of support for various ARM Compiler 6 features.

ARM Compiler 6 is built on Clang and LLVM technology and as such, has more functionality than the set of product features described in the documentation. The following definitions clarify the levels of support and guarantees on functionality that are expected from these features.

ARM welcomes feedback regarding the use of all ARM Compiler 6 features, and endeavors to support users to a level that is appropriate for that feature. You can contact support at http://www.arm.com/support.

Identification in the documentation

All features that are documented in the ARM Compiler 6 documentation are product features, except where explicitly stated. The limitations of non-product features are explicitly stated.

Product features

Product features are suitable for use in a production environment. The functionality is well-tested, and is expected to be stable across feature and update releases.

- ARM endeavors to give advance notice of significant functionality changes to product features.
- If you have a support and maintenance contract, ARM provides full support for use of all product features
- ARM welcomes feedback on product features.
- Any issues with product features that ARM encounters or is made aware of are considered for fixing in future versions of ARM Compiler.

In addition to fully supported product features, some product features are only alpha or beta quality.

Beta product features

Beta product features are implementation complete, but have not been sufficiently tested to be regarded as suitable for use in production environments.

Beta product features are indicated with [BETA].

- ARM endeavors to document known limitations on beta product features.
- Beta product features are expected to eventually become product features in a future release of ARM Compiler 6.
- ARM encourages the use of beta product features, and welcomes feedback on them.
- Any issues with beta product features that ARM encounters or is made aware of are considered for fixing in future versions of ARM Compiler.

Alpha product features

Alpha product features are not implementation complete, and are subject to change in future releases, therefore the stability level is lower than in beta product features.

Alpha product features are indicated with [ALPHA].

- ARM endeavors to document known limitations of alpha product features.
- ARM encourages the use of alpha product features, and welcomes feedback on them.
- Any issues with alpha product features that ARM encounters or is made aware of are considered for fixing in future versions of ARM Compiler.

Community features

ARM Compiler 6 is built on LLVM technology and preserves the functionality of that technology where possible. This means that there are additional features available in ARM Compiler that are not listed in the documentation. These additional features are known as community features. For information on these community features, see the *documentation for the Clang/LLVM project*.

Where community features are referenced in the documentation, they are indicated with [COMMUNITY].

- ARM makes no claims about the quality level or the degree of functionality of these features, except when explicitly stated in this documentation.
- Functionality might change significantly between feature releases.
- ARM makes no guarantees that community features are going to remain functional across update releases, although changes are expected to be unlikely.

Some community features might become product features in the future, but ARM provides no roadmap for this. ARM is interested in understanding your use of these features, and welcomes feedback on them. ARM supports customers using these features on a best-effort basis, unless the features are unsupported. ARM accepts defect reports on these features, but does not guarantee that these issues are going to be fixed in future releases.

Guidance on use of community features

There are several factors to consider when assessing the likelihood of a community feature being functional:

• The following figure shows the structure of the ARM Compiler 6 toolchain:

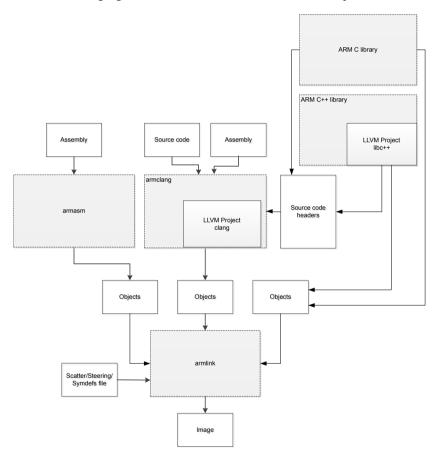


Figure 1-1 Integration boundaries in ARM Compiler 6.

The dashed boxes are toolchain components, and any interaction between these components is an integration boundary. Community features that span an integration boundary might have significant limitations in functionality. The exception to this is if the interaction is codified in one of the standards supported by ARM Compiler 6. See *Application Binary Interface (ABI) for the ARM*®

Architecture. Community features that do not span integration boundaries are more likely to work as expected.

- Features primarily used when targeting hosted environments such as Linux or BSD, might have significant limitations, or might not be applicable, when targeting bare-metal environments.
- The Clang implementations of compiler features, particularly those that have been present for a long time in other toolchains, are likely to be mature. The functionality of new features, such as support for new language features, is likely to be less mature and therefore more likely to have limited functionality.

Unsupported features

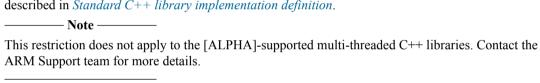
With both the product and community feature categories, specific features and use-cases are known not to function correctly, or are not intended for use with ARM Compiler 6.

Limitations of product features are stated in the documentation. ARM cannot provide an exhaustive list of unsupported features or use-cases for community features. The known limitations on community features are listed in *Community features* on page 1-12.

List of known unsupported features

The following is an incomplete list of unsupported features, and might change over time:

- The Clang option -stdlib=libstdc++ is not supported.
- C++ static initialization of local variables is not thread-safe when linked against the standard C++ libraries. For thread-safety, you must provide your own implementation of thread-safe functions as described in *Standard C++ library implementation definition*.



- Use of C11 library features is unsupported.
- Any community feature that exclusively pertains to non-ARM architectures is not supported by ARM Compiler 6
- Compilation for targets that implement architectures older that ARMv7 or ARMv6-M is not supported.

1.2 Compiler configuration information

Summarizes the locales and FlexNet versions supported by the ARM compilation tools.

FlexNet versions in the compilation tools

Different versions of ARM Compiler support different versions of FlexNet.

The FlexNet versions in the compilation tools are:

Table 1-1 FlexNet versions

Compilation tools version	Windows	Linux
ARM Compiler 6.01 and later	11.12.1.0	11.12.1.0
ARM Compiler 6.00	11.10.1.0	11.10.1.0

Locale support in the compilation tools

ARM Compiler only supports the English locale.

Related information

ARM DS-5 License Management Guide.

Chapter 2 Command-line Options Comparison

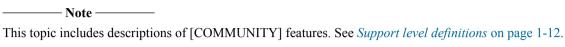
Compares ARM Compiler 6 command-line options to older versions of ARM Compiler.

It contains the following sections:

- 2.1 Comparison of compiler command-line options in ARM Compiler 6 and ARM Compiler 5 on page 2-17.
- 2.2 Command-line options for preprocessing assembly source code on page 2-23.

2.1 Comparison of compiler command-line options in ARM Compiler 6 and ARM Compiler 5

ARM Compiler 6 provides many command-line options, including most Clang command-line options as well as several ARM-specific options.



The following table describes the most common ARM Compiler 5 command-line options, and shows the equivalent options for ARM Compiler 6.

Additional information about command-line options is available:

- The armclang Reference Guide provides more detail about a number of command-line options.
- For a full list of Clang command-line options, consult the Clang and LLVM documentation.

Table 2-1 Comparison of compiler command-line options in ARM Compiler 6 and ARM Compiler 5

ARM Compiler 5 option	ARM Compiler 6 option	Description
allow_fpreg_for_nonfpdata, no_allow_fpreg_for_nonfpdata	<pre>[COMMUNITY] - mimplicit-float, - mno-implicit-float</pre>	Enables or disables the use of VFP and SIMD registers and data transfer instructions for non-VFP and non-SIMD data.
apcs=/nointerwork	No equivalent.	Disables interworking between A32 and T32 code. Interworking is always enabled in ARM Compiler 6.
apcs=/ropi apcs=/noropi	-fropi -fno-ropi	Enables or disables the generation of Read-Only Position-Independent (ROPI) code.
apcs=/rwpi apcs=/norwpi	-frwpi -fno-rwpi	Enables or disables the generation of Read/Write Position-Independent (RWPI) code.
arm	-marm	Targets the A32 instruction set. The compiler is permitted to generate both A32 and T32 code, but recognizes that A32 code is preferred.
arm_only	No equivalent.	Enforces A32 instructions only. The compiler does not generate T32 instructions.
asm	-save-temps	Instructs the compiler to generate intermediate assembly files as well as object files.
-c	-c	Performs the compilation step, but not the link step.
c90	-xc -std=c90	Enables the compilation of C90 source code. -xc is a positional argument and only affects subsequent input files on the command-line. It is also only required if the input files do not have the appropriate file extension.
c99	-xc -std=c99	Enables the compilation of C99 source code. -xc is a positional argument and only affects subsequent input files on the command-line. It is also only required if the input files do not have the appropriate file extension.

Table 2-1 Comparison of compiler command-line options in ARM Compiler 6 and ARM Compiler 5 (continued)

ARM Compiler 5 option	ARM Compiler 6 option	Description		
cpp	-xc++ -std=c++03	Enables the compilation of C++03 source code.		
		-xc++ is a positional argument and only affects subsequent input files on the command-line. It is also only required if the input files do not have the appropriate file extension.		
		The default C++ language standard is different between ARM Compiler 5 and ARM Compiler 6.		
cpp11	-xc++ -std=c++11	Enables the compilation of C++11 source code.		
		-xc++ is a positional argument and only affects subsequent input files on the command-line.		
		The default C++ language standard is different between ARM Compiler 5 and ARM Compiler 6.		
cpp_compat	No equivalent.	Compiles C++ code to maximize binary compatibility.		
cpu 8-A.32	target=arm-arm- none-eabi - march=armv8-a	Targets ARMv8-A, AArch32 state.		
cpu 8-A.64	target=aarch64- arm-none-eabi	Targets ARMv8-A AArch64 state. (Implies -march=armv8-a if -mcpu is not specified.)		
cpu 7-A	target=arm-arm- none-eabi - march=armv7-a	Targets the ARMv7-A architecture.		
cpu=Cortex-M4	target=arm-arm- none-eabi - mcpu=cortex-m4	Targets the Cortex-M4 processor.		
cpu=Cortex-A15	target=arm-arm- none-eabi - mcpu=cortex-a15	Targets the Cortex A15 processor.		
-D	-D	Defines a preprocessing macro.		
depend	-MF	Specifies a filename for the makefile dependency rules.		
depend_dir	No equivalent. Use -MF to specify each dependency file individually.	Specifies the directory for dependency output files.		
depend_format=unix_escaped		Dependency file entries use UNIX-style path separators and escapes spaces with \. This is the default in ARM Compiler 6.		
depend_target	-MT	Changes the target name for the makefile dependency rule.		
diag_error	-Werror	Turn warnings into errors.		
diag_suppress=foo	-Wno <i>-foo</i>	Suppress warning message <i>foo</i> . The error or warning codes might be different between ARM Compiler 5 and ARM Compiler 6.		
-E	-E	Executes only the preprocessor step.		

Table 2-1 Comparison of compiler command-line options in ARM Compiler 6 and ARM Compiler 5 (continued)

ARM Compiler 5 option	ARM Compiler 6 option	Description
enum_is_int	-fno-short-enums, - fshort-enums	Sets the minimum size of an enumeration type. By default ARM Compiler 5 does not set a minimum size. By default ARM Compiler 6 uses -fno-short-enums to set the minimum size to 32-bit.
forceline	No equivalent.	Forces aggressive inlining of functions. ARM Compiler 6 automatically decides whether to inline functions depending on the optimization level.
fpmode=std	This is the default.	Provides IEEE-compliant code with no IEEE exceptions, NaNs, and Infinities. Denormals are sign preserving.
fpmode=fast	-ffast-math	Similar to the default behavior, but also performs aggressive floating-point optimizations and therefore it is not IEEE-compliant.
fpmode=ieee_full	-fno-fast-math	Provides full IEEE support, including exceptions.
fpmode=ieee_fixed	There are no supported	There might be community features that provide these IEEE
fpmode=ieee_no_fenv	equivalent options.	floating-point modes.
fpu For examplefpu=fpv5_d16	-mfpu For example - mfpu=fpv5-d16	Specifies the target FPU architecture. Note fpu=none checks the source code for floating-point operations, and if any are found it produces an error mfpu=none prevents the compiler from using hardware-based floating-point functions. If the compiler encounters floating-point types in the source code, it uses software-based floating-point library functions. The option values might be different. For example fpv5_d16 in ARM Compiler 5 is equivalent to fpv5-d16 in ARM Compiler 6, and targets the FPv5-D16 floating-point extension.
-I	-I	Adds the specified directories to the list of places that are searched to find included files.
ignore_missing_headers	-MG	Prints dependency lines for header files even if the header files are missing.
inline	Default at -02 and -03.	There is no equivalent of theinline option. ARM Compiler 6 automatically decides whether to inline functions at optimization levels -02 and -03.
-J	-isystem	Adds the specified directories to the list of places that are searched to find included system header files.
-L	-Xlinker	Specifies command-line options to pass to the linker when a link step is being performed after compilation.
licretry	No equivalent.	There is no equivalent of thelicretry option. The ARM Compiler 6 tools automatically retry failed attempts to obtain a license.

Table 2-1 Comparison of compiler command-line options in ARM Compiler 6 and ARM Compiler 5 (continued)

ARM Compiler 5 option	ARM Compiler 6 option	Description
list_macros	-E -dM	List all the macros that are defined at the end of the translation unit, including the predefined macros.
littleend	-mlittle-endian	Generates code for little-endian data.
lower_ropi,no_lower_ropi	-fropi-lowering, - fno-ropi-lowering	Enables or disables less restrictive C when generating Read-Only Position-Independent (ROPI) code. Note In ARM Compiler 5, whenacps=/ropi is specified,lower_ropi is not switched on by default. In ARM Compiler 6, when -fropi is specified, -fropi-lowering is switched on by default.
lower_rwpi,no_lower_rwpi	-frwpi-lowering, - fno-rwpi-lowering	Enables or disables less restrictive C when generating Read-Write Position-Independent (RWPI) code.
-M	-M	Instructs the compiler to produce a list of makefile dependency lines suitable for use by a make utility.
md	-MD	Creates makefile dependency files, including the system header files. In ARM Compiler 5, this is equivalent tomddepend_system_headers.
mdno_depend_system_headers	-MMD	Creates makefile dependency files, without the system header files.
mm	-ММ	Creates a single makefile dependency file, without the system header files. In ARM Compiler 5, this is equivalent to -M no_depend_system_headers.
no_exceptions	-fno-exceptions	Disables the generation of code needed to support C++ exceptions.
-0	-0	Specifies the name of the output file.
-Onum	-Onum	Specifies the level of optimization to be used when compiling source files.
		The default for ARM Compiler 5 is -02. The default for ARM Compiler 6 is -00. For debug view in ARM Compiler 6, ARM recommends -01 rather than -00 for best trade-off between image size, performance, and debug.
-0space	-0z / -0s	Performs optimizations to reduce image size at the expense of a possible increase in execution time.
-Otime	This is the default.	Performs optimizations to reduce execution time at the expense of a possible increase in image size.
		There is no equivalent of the -Otime option. ARM Compiler 6 optimizes for execution time by default, unless you specify the -Os or -Oz options.
phony_targets	-MP	Emits dummy makefile rules.

Table 2-1 Comparison of compiler command-line options in ARM Compiler 6 and ARM Compiler 5 (continued)

ARM Compiler 5 option	ARM Compiler 6 option	Description
preinclude	-include	Include the source code of a specified file at the beginning of the compilation.
relaxed_ref_def	-fcommon	Places zero-initialized definitions in a common block.
-S	-S	Outputs the disassembly of the machine code generated by the compiler.
		The output from this option differs between releases. Older ARM Compiler versions produce output with armasm syntax while ARM Compiler 6 produces output with GNU syntax.
show_cmdline	-v	Shows how the compiler processes the command-line. The commands are shown normalized, and the contents of any via files are expanded.
split_ldm	-fno-ldm-stm	Disables the generation of LDM and STM instructions.
		Note that while the armccsplit_ldm option limits the size of generated LDM/STM instructions, the armclang - fno-ldm-stm option disables the generation of LDM and STM instructions altogether.
split_sections	-ffunction-sections	Generates one ELF section for each function in the source file.
		In ARM Compiler 6, -ffunction-sections is the default. Therefore, the merging of identical constants cannot be done by armclang. Instead, the merging is done by armlink.
thumb	-mthumb	Targets the T32 instruction set.
no_unaligned_access, unaligned_access	-mno-unaligned- access, -munaligned- access	Enables or disables unaligned accesses to data on ARM processors.
use_frame_pointer, no_use_frame_pointer	-fno-omit-frame- pointer,-fomit- frame-pointer	Controls whether a register is used for storing stack frame pointers.
vectorize	-fvectorize	Enables or disables the generation of Advanced SIMD vector
no_vectorize	-fno-vectorize	instructions directly from C or C++ code.
via	@file	Reads an additional list of compiler options from a file.
vla	No equivalent.	Support for variable length arrays. ARM Compiler 6 automatically supports variable length arrays in accordance to the language standard.
vsn	version	Displays version information and license details. In ARM Compiler 6 you can also usevsn.
wchar16,wchar32	-fshort-wchar, -fno- short-wchar	Sets the size of wchar_t type. The default for ARM Compiler 5 iswchar16. The default for ARM Compiler 6 is -fno-short-wchar.

Related information

ARM Compiler 6 Command-line Options.

Merging identical constants.

The LLVM Compiler Infrastructure Project.

2.2 Command-line options for preprocessing assembly source code

The functionality of the --cpreproc and --cpreproc_opts command-line options in the version of armasm supplied with ARM Compiler 6 is different from the options used in earlier versions of armasm to preprocess assembly source code.

If you are using armasm to assemble source code that requires the use of the preprocessor, you must use both the --cpreproc and --cpreproc opts options together. Also:

- As a minimum, you must include the armclang options --target and either -mcpu or -march in -- cpreproc opts.
- The input assembly source must have an upper-case extension .S.

If you have existing source files, which require preprocessing, and that have the lower-case extension .s, then to avoid having to rename the files:

- 1. Perform the pre-processing step manually using the armclang -x assembler-with-cpp option.
- 2. Assemble the preprocessed file without using the --cpreproc and --cprepoc_opts options.

Example using armclang -x

This example shows the use of the armclang -x option.

```
armclang --target=aarch64-arm-none-eabi -march=armv8-a -x assembler-with-cpp -E test.s >
test_preproc.s
armasm --cpu=8-A.64 test_preproc.s
```

Example using armasm --cpreproc opts

The options to the preprocessor in this example are --cpreproc_opts=--target=arm-arm-none-eabi,-mcpu=cortex-a9,-D,DEF1,-D,DEF2.

armasmcpu=cortex-a9cpreproccpreproc_opts=target=arm-arm-none-eabi,-mcpu=cortex	x -
a9,-D,DEF1,-D,DEF2 -I /path/to/includes1 -I /path/to/includes2 input.S	



Ensure that you specify compatible architectures in the armclang options --target, -mcpu or -march, and the armasm --cpu option.

Related information

- --cpreproc assembler option.
- --cpreproc opts assembler option.

Specifying a target architecture, processor, and instruction set.

- -march armclang option.
- -mcpu armclang option.
- --target armclang option.
- -x armclang option.

Preprocessing assembly code.

Chapter 3 Compiler Source Code Compatibility

Provides details of source code compatibility between ARM Compiler 6 and older armcc compiler versions.

It contains the following sections:

- 3.1 Language extension compatibility: keywords on page 3-25.
- 3.2 Language extension compatibility: attributes on page 3-27.
- 3.3 Language extension compatibility: pragmas on page 3-28.
- 3.4 Language extension compatibility: intrinsics on page 3-31.
- 3.5 Diagnostics for pragma compatibility on page 3-34.
- *3.6 C and C++ implementation compatibility* on page 3-36.
- 3.7 Compatibility of C++ objects on page 3-38.

3.1 Language extension compatibility: keywords

ARM Compiler 6 provides support for some keywords that are supported in ARM Compiler 5.
Note
This topic includes descriptions of [COMMUNITY] features. See Support level definitions on page 1-12
The following table lists some of the commonly used keywords that are supported by ARM Compiler 5 and shows whether ARM Compiler 6 supports them usingattribute Replace any instances of these keywords in your code with the recommended alternative where available or use inline assembly instructions.
Note
This is not an exhaustive list of all keywords.

Table 3-1 Keyword language extensions that must be replaced

Keyword supported by ARM Compiler 5	Recommended ARM Compiler 6 alternative
align(x)	attribute((aligned(x)))
alignof	alignof
ALIGNOF	alignof
Embedded assembly usingasm	ARM Compiler 6 does not support theasm keyword on function definitions and declarations for embedded assembly. Instead, you can write embedded assembly using theattribute((naked)) function attribute. Seeattribute((naked)).
const	attribute((const))
forceinline	attribute((always_inline))
global_reg	Use inline assembler instructions or equivalent routine.
inline(x)	inline The use of this depends on the language mode.
int64	No equivalent. However, you can use long long. When you use long long in C90 mode, the compiler gives: • a warning. • an error, if you also use -pedantic-errors.
INTADDR	[COMMUNITY] None. There is community support for this as a Clang builtin.
irq	attribute((interrupt)). This is not supported in AArch64.
packed	attribute((packed)). This provides a limited functionality compared topacked. Theattribute((packed)) variable attribute applies to members of a structure or union, but it does not apply to variables that are not members of a struct or union.
	The placement of the attribute is different from the placement ofpacked. If your legacy code contains typedefpacked struct, then replace it with:
	typedef structattribute((packed))
pure	attribute((const))
smc	Use inline assembler instructions or equivalent routine.
softfp	attribute((pcs("aapcs")))

Table 3-1 Keyword language extensions that must be replaced (continued)

Keyword supported by ARM Compiler 5	Recommended ARM Compiler 6 alternative
svc	Use inline assembler instructions or equivalent routine.
svc_indirect	Use inline assembler instructions or equivalent routine.
svc_indirect_r7	Use inline assembler instructions or equivalent routine.
thread	thread
value_in_regs	attribute((value_in_regs))
weak	attribute((weak))
writeonly	No equivalent.

Note	
Theconst keyword was supported by older versions of armcc. The equivalent for this key	yword in
ARM Compiler 5 and ARM Compiler 6 isattribute((const)).	

Related references

- 3.6 C and C++ implementation compatibility on page 3-36.
- 3.2 Language extension compatibility: attributes on page 3-27.
- 3.3 Language extension compatibility: pragmas on page 3-28.

3.2 Language extension compatibility: attributes

ARM Compiler 6 provides support for some function, variable, and type attributes that were supported in ARM Compiler 5. Other attributes are not supported.

The following attributes are supported by ARM Compiler 5 and ARM Compiler 6. These attributes do not require modification in your code:

```
__attribute__((aligned(x)))
__attribute__((always_inline))
__attribute__((const))
__attribute__((deprecated))
__attribute__((noinline))
__declspec(noinline)
__attribute__((nonnull))
__attribute__((noreturn))
__declspec(noreturn)
__attribute__((nothrow))
__declspec(nothrow)
__attribute__((pcs("calling convention")))
__attribute__((pure))
__attribute__((section("name")))
____Note
```

Older compiler versions supported the zero_init attribute. ARM Compiler 6 does not support the zero_init attribute, but if the section name starts with .bss., the variable is placed in a ZI section.

```
__attribute__((unused))__attribute__((used))__attribute__((visibility))__attribute__((weak))attribute__((weakref))
```

Though ARM Compiler 6 supports certain __declspec attributes, ARM recommends using __attribute__ where available.

Table 3-2 Support for decispec attributes

decispec supported by ARM Compiler 5	Recommended ARM Compiler 6 alternative
declspec(dllimport)	None. There is no support for BPABI linking models.
declspec(dllexport)	None. There is no support for BPABI linking models.
declspec(noinline)	attribute((noinline))
declspec(noreturn)	attribute((noreturn))
declspec(nothrow)	attribute((nothrow))
declspec(notshared)	None. There is no support for BPABI linking models.
declspec(thread)	thread

Related references

- 3.6 C and C++ implementation compatibility on page 3-36.
- 3.1 Language extension compatibility: keywords on page 3-25.
- 3.3 Language extension compatibility: pragmas on page 3-28.

3.3 Language extension compatibility: pragmas

ARM Compiler 6 provides support for some pragmas that are supported in ARM Compiler 5. Other pragmas are not supported, or must be replaced with alternatives.

The following table lists some of the commonly used pragmas that are supported by ARM Compiler 5 but are not supported by ARM Compiler 6. Replace any instances of these pragmas in your code with the recommended alternative.

Table 3-3 Pragma language extensions that must be replaced

Pragma supported by older armcc compiler versions	Recommended ARM Compiler 6 alternative	
#pragma import (symbol)	asm(".global symbol\n\t");	
<pre>#pragma anon_unions #pragma no_anon_unions</pre>	In C, anonymous structs and unions are a C11 extension which is enabled by default in armclang. If you specify the -pedantic option, the compiler emits warnings about extensions do not match the specified language standard. For example:	
	<pre>armclangtarget=aarch64-arm-none-eabi -c -pedanticstd=c90 test.c test.c:3:5: warning: anonymous structs are a C11 extension [- Wc11-extensions]</pre>	
	In C++, anonymous unions are part of the language standard, and are always enabled. However, anonymous structs and classes are an extension. If you specify the -pedantic option, the compiler emits warnings about anonymous structs and classes. For example:	
	<pre>armclangtarget=aarch64-arm-none-eabi -c -pedantic -xc++ test.c test.c:3:5: warning: anonymous structs are a GNU extension [- Wgnu-anonymous-struct]</pre>	
	Introducing anonymous unions, struct and classes using a typedef is a separate extension in armclang, which must be enabled using the -fms-extensions option.	
#pragma arm #pragma thumb	armclang does not support switching instruction set in the middle of a file. You can use the command-line options -marm and -mthumb to specify the instruction set of the whole file.	
#pragma arm section	armclang does not support setting the sections to be used for code, rodata, rwdata and zidata for the rest of the file. However theattribute((section("name"))) attribute can be used to set the section of individual functions and variables.	

Table 3-3 Pragma language extensions that must be replaced (continued)

Pragma supported by older armcc compiler versions	Recommended ARM Compiler 6 alternative
#pragma diag_default #pragma diag_suppress #pragma diag_remark #pragma diag_warning #pragma diag_error	The following pragmas provide equivalent functionality for diag_suppress, diag_warning, and diag_error: • #pragma clang diagnostic ignored "-Wmultichar" • #pragma clang diagnostic warning "-Wmultichar" • #pragma clang diagnostic error "-Wmultichar" Note that these pragmas use armclang diagnostic groups, which do not have a precise mapping to armcc diagnostic tags. armclang has no equivalent to diag_default or diag_remark. diag_default can be replaced by wrapping the change of diagnostic level with #pragma clang diagnostic push and #pragma clang diagnostic pop, or by manually returning the diagnostic to the default level. There is an additional diagnostic level supported in armclang, fatal, which causes compilation to fail without processing the rest of the file. You can set this as
	follows: #pragma clang diagnostic fatal "-Wmultichar"
#pragma exceptions_unwind	armclang does not support these pragmas.
#pragma no_exceptions_unwind	Use theattribute((nothrow)) function attribute instead.
#pragma GCC system_header	This pragma is supported by both armcc and armclang, but #pragma clang system_header is the preferred spelling in armclang for new code.
<pre>#pragma hdrstop #pragma no_pch</pre>	armclang does not support these pragmas.
<pre>#pragma import(use_no_semihosting)</pre>	armclang does not support these pragmas. However, in C code, you can replace these pragmas with:
<pre>#pragma import(use_no_semihosting_swi)</pre>	asm(".globaluse_no_semihosting\n\t");
<pre>#pragma inline #pragma no_inline</pre>	armclang does not support these pragmas. However, inlining can be disabled on a per-function basis using theattribute((noinline)) function attribute. The default behavior of both armcc and armclang is to inline functions when the compiler considers this worthwhile, and this is the behavior selected by using #pragma inline in armcc. To force a function to be inlined in armclang, use theattribute((always_inline)) function attribute.
<pre>#pragma Onum #pragma Ospace #pragma Otime</pre>	armclang does not support changing optimization options within a file. Instead these must be set on a per-file basis using command-line options.
<pre>#pragma pop #pragma push</pre>	armclang does not support these pragmas. If these are only used to control emission of diagnostics, #pragma clang diagnostic push and #pragma clang diagnostic pop can be used to achieve the same effect.

Table 3-3 Pragma language extensions that must be replaced (continued)

Pragma supported by older armcc compiler versions	Recommended ARM Compiler 6 alternative
<pre>#pragma softfp_linkage</pre>	armclang does not support this pragma. Instead, use theattribute((pcs("aapcs"))) function attribute to set the calling convention on a per-function basis, or use the -mfloat-abi=soft command-line option to set the calling convention on a per-file basis.
<pre>#pragma no_softfp_linkage</pre>	armclang does not support this pragma. Instead, use theattribute((pcs("aapcs-vfp"))) function attribute to set the calling convention on a per-function basis, or use the -mfloat-abi=hard command-line option to set the calling convention on a per-file basis.
<pre>#pragma unroll[(n)] #pragma unroll_completely</pre>	 armclang supports these pragmas. The default for #pragma unroll (that is, with no iteration count specified) differs between armclang and armcc: With armclang, the default is to fully unroll a loop. With armcc, the default is #pragma unroll(4).

Related references

- 3.6 C and C++ implementation compatibility on page 3-36.
- 3.1 Language extension compatibility: keywords on page 3-25.
- 3.2 Language extension compatibility: attributes on page 3-27.
- 3.5 Diagnostics for pragma compatibility on page 3-34.

Related information

armclang Reference Guide: #pragma GCC system_header.

armclang Reference Guide: #pragma once. armclang Reference Guide: #pragma pack(n).

armclang Reference Guide: #pragma weak symbol, #pragma weak symbol1 = symbol2.

armclang Reference Guide: #pragma unroll[(n)], #pragma unroll completely.

3.4 Language extension compatibility: intrinsics

ARM Compiler 6 provides support for some intrinsics that are supported in ARM Compiler 5.
Note
This topic includes descriptions of [COMMUNITY] features. See <i>Support level definitions</i> on page 1-12.
The following table lists some of the commonly used intrinsics that are supported by ARM Compiler 5 and shows whether ARM Compiler 6 supports them or provides an alternative. If there is no support ARM Compiler 6, you must replace them with suitable inline assembly instructions or calls to the standard library. To use the intrinsic in ARM Compiler 6, you must include the appropriate header file. For more information on the ACLE intrinsics, see the <i>ARM C Language Extensions</i> .
Note
 This is not an exhaustive list of all the intrinsics. The intrinsics provided in <arm_compat.h> are only supported for AArch32.</arm_compat.h>

Table 3-4 Compiler intrinsic support in ARM Compiler 6

Intrinsic in ARM Compiler 5	Function	Support in ARM Compiler 6	Header file for ARM Compiler 6
breakpoint	Inserts a BKPT instruction.	Yes	arm_compat.h
cdp	Inserts a coprocessor instruction.	Yes. In ARM Compiler 6, the equivalent intrinsic isarm_cdp.	arm_acle.h
clrex	Inserts a CLREX instruction.	No	
clz	Inserts a CLZ instruction or equivalent routine.	Yes	arm_acle.h
current_pc	Returns the program counter at this point.	Yes	arm_compat.h
current_sp	Returns the stack pointer at this point.	Yes	arm_compat.h
isb	Inserts ISB or equivalent.	Yes	arm_acle.h
disable_fiq	Disables FIQ interrupts (ARMv7 only). Returns previous value of FIQ mask.	Yes	arm_compat.h
disable_irq	Disable IRQ interrupts. Returns previous value of IRQ mask.	Yes	arm_compat.h
dmb	Inserts a DMB instruction or equivalent.	Yes	arm_acle.h
dsb	Inserts a DSB instruction or equivalent.	Yes	arm_acle.h
enable_fiq	Enables fast interrupts.	Yes	arm_compat.h
enable_irq	Enables IRQ interrupts.	Yes	arm_compat.h
fabs	Inserts a VABS or equivalent code sequence.	No. ARM recommends using the standard C library function fabs().	
fabsf	Single precision version offabs.	No. ARM recommends using the standard C library function fabsf().	

Table 3-4 Compiler intrinsic support in ARM Compiler 6 (continued)

Intrinsic in ARM Compiler 5	Function	Support in ARM Compiler 6	Header file for ARM Compiler 6
force_stores	Flushes all external variables visible from this function, if they have been changed.	Yes	arm_compat.h
ldrex	Inserts an appropriately sized Load Exclusive instruction.	No. This intrinsic is deprecated in ACLE 2.0.	
ldrexd	Inserts an LDREXD instruction.	No. This intrinsic is deprecated in ACLE 2.0.	
ldrt	Inserts an appropriately sized user-mode load instruction.	No	
memory_changed	Is similar toforce_stores, but also reloads the values from memory.	Yes	arm_compat.h
nop	Inserts a NOP or equivalent instruction that will not be optimized away. It also inserts a sequence point, and scheduling barrier for side-effecting function calls.	Yes	arm_acle.h
pld	Inserts a PLD instruction, if supported.	Yes	arm_acle.h
pldw	Inserts a PLDW instruction, if supported (ARMv7 with MP).	No. ARM recommends usingpldx described in the ACLE document.	arm_acle.h
pli	Inserts a PLI instruction, if supported.	Yes	arm_acle.h
promise	Compiler assertion that the expression always has a nonzero value. It is an assert if asserts are enabled.	[COMMUNITY] No. However,promise is a community feature.	
qadd	Inserts a saturating add instruction, if supported.	Yes	arm_acle.h
qdbl	Inserts instructions equivalent to qadd(val, val), if supported.	Yes	arm_acle.h
qsub	Inserts a saturating subtract, or equivalent routine, if supported.	Yes	arm_acle.h
rbit	Inserts a bit reverse instruction.	Yes	arm_acle.h
rev	Insert a REV, or endian swap instruction.	Yes	arm_acle.h
return_address	Returns value of LR when returning from current function, without inhibiting optimizations like inlining or tailcalling.	No. ARM recommends using inline assembly instructions.	
ror	Insert an ROR instruction.	Yes	arm_acle.h
schedule_barrier	Create a sequence point without effecting memory or inserting NOP instructions. Functions with side effects cannot move past the new sequence point.	Yes	arm_compat.h
semihost	Inserts an SVC or BKPT instruction.	Yes	arm_compat.h
sev	Insert a SEV instruction. Error if the SEV instruction is not supported.	Yes	arm_acle.h
sqrt	Inserts a VSQRT instruction on targets with a VFP coprocessor.	No	

Table 3-4 Compiler intrinsic support in ARM Compiler 6 (continued)

Intrinsic in ARM Compiler 5	Function	Support in ARM Compiler 6	Header file for ARM Compiler 6
sqrtf	single precision version ofsqrt.	No	
ssat	Inserts an SSAT instruction. Error if the SSAT instruction is not supported.	Yes	arm_acle.h
strex	Inserts an appropriately sized Store Exclusive instruction.	No. This intrinsic is deprecated in ACLE 2.0.	
strexd	Inserts a doubleword Store Exclusive instruction.	No. This intrinsic is deprecated in ACLE 2.0.	
strt	Insert an appropriately sized STRT instruction.	No	
swp	Inserts an appropriately sized SWP instruction.	[COMMUNITY] Yes. However,swp is not recommended.	arm_acle.h
usat	Inserts a USAT instruction. Error if the USAT instruction is not supported.	Yes	arm_acle.h
wfe	Inserts a WFE instruction. Error if the WFE instruction is not supported.	Yes	arm_acle.h
wfi	Inserts a WFI instruction. Error if the WFI instruction is not supported.	Yes	arm_acle.h
yield	Inserts a YIELD instruction. Error if the YIELD instruction is not supported.	Yes	arm_acle.h
ARMv6 SIMD intrinsics	Inserts an ARMv6 SIMD instruction.	No	
ETSI intrinsics	35 intrinsic functions and 2 global variable flags specified in ETSI G729 used for speech encoding. These are provided in the ARM headers in dspfns.h.	No	
C55x intrinsics	Emulation of selected TI C55x compiler intrinsics.	No	
vfp_status	Reads the FPSCR.	Yes	arm_compat.h
FMA intrinsics	Intrinsics for fused-multiply-add on Cortex-M4 or Cortex-A5 in c99 mode.	No	
Named register variables	Allows direct manipulation of a system register as if it were a C variable.	No. To access FPSCR, use thevfp_status intrinsic or inline assembly instructions.	

3.5 Diagnostics for pragma compatibility

Older armcc compiler versions supported many pragmas which are not supported by armclang, but which could change the semantics of code. When armclang encounters these pragmas, it generates diagnostic messages.

The following table shows which diagnostics are generated for each pragma type, and the diagnostic group to which that diagnostic belongs. armclang generates diagnostics as follows:

- Errors indicate use of an armcc pragma which could change the semantics of code.
- Warnings indicate use of any other armcc pragma which is ignored by armclang.
- Pragmas other than those listed are silently ignored.

Table 3-5 Pragma diagnostics

Pragma supported by older compiler versions	Default diagnostic type	Diagnostic group
#pragma anon_unions	Warning	armcc-pragma-anon-unions
#pragma no_anon_unions	Warning	armcc-pragma-anon-unions
#pragma arm	Error	armcc-pragma-arm
<pre>#pragma arm section [section_type_list]</pre>	Error	armcc-pragma-arm
<pre>#pragma diag_default tag[,tag,]</pre>	Error	armcc-pragma-diag
<pre>#pragma diag_error tag[,tag,]</pre>	Error	armcc-pragma-diag
<pre>#pragma diag_remark tag[,tag,]</pre>	Warning	armcc-pragma-diag
<pre>#pragma diag_suppress tag[,tag,]</pre>	Warning	armcc-pragma-diag
<pre>#pragma diag_warning tag[,tag,]</pre>	Warning	armcc-pragma-diag
#pragma exceptions_unwind	Error	armcc-pragma-exceptions-unwind
<pre>#pragma no_exceptions_unwind</pre>	Error	armcc-pragma-exceptions-unwind
#pragma GCC system_header	None	-
#pragma hdrstop	Warning	armcc-pragma-hdrstop
<pre>#pragma import symbol_name</pre>	Error	armcc-pragma-import
#pragma inline	Warning	armcc-pragma-inline
<pre>#pragma no_inline</pre>	Warning	armcc-pragma-inline
#pragma no_pch	Warning	armcc-pragma-no-pch
#pragma Onum	Warning	armcc-pragma-optimization
#pragma once	None	-
#pragma Ospace	Warning	armcc-pragma-optimization
#pragma Otime	Warning	armcc-pragma-optimization
#pragma pack	None	-
#pragma pop	Error	armcc-pragma-push-pop
#pragma push	Error	armcc-pragma-push-pop
<pre>#pragma softfp_linkage</pre>	Error	armcc-pragma-softfp-linkage
<pre>#pragma no_softfp_linkage</pre>	Error	armcc-pragma-softfp-linkage
#pragma thumb	Error	armcc-pragma-thumb

Table 3-5 Pragma diagnostics (continued)

Pragma supported by older compiler versions	Default diagnostic type	Diagnostic group
#pragma weak symbol	None	-
#pragma weak symbol1 = symbol2	None	-

In addition to the above diagnostic groups, there are the following additional diagnostic groups:

armcc-pragmas

Contains all of the above diagnostic groups.

unknown-pragmas

Contains diagnostics about pragmas which are not known to armclang, and are not in the above table.

pragmas

Contains all pragma-related diagnostics, including armcc-pragmas and unknown-pragmas.

Any non-fatal armclang diagnostic group can be ignored, upgraded, or downgraded using the following command-line options:

Suppress a group of diagnostics:

-Wno-diag-group

Upgrade a group of diagnostics to warnings:

-Wdiag-group

Upgrade a group of diagnostics to errors:

-Werror=diag-group

Downgrade a group of diagnostics to warnings:

-Wno-error=diag-group

Related references

3.3 Language extension compatibility: pragmas on page 3-28.

3.6 C and C++ implementation compatibility

ARM Compiler 6 C and C++ implementation details differ from previous compiler versions.

The following table describes the C and C++ implementation detail differences.

Table 3-6 C and C++ implementation detail differences

Feature	Older versions of ARM Compiler	ARM Compiler 6
Integer operations	1	
Shifts	int shifts > 0 && < 127	Warns when shift amount > width of type.
	int left shifts $> 31 == 0$	You can use the -Wshift-count-overflow option to
	int right shifts $> 31 == 0$ (for unsigned or positive), -1 (for negative)	suppress this warning.
	long long shifts $> 0 \&\& < 63$	
Integer division	Checks that the sign of the remainder matches the sign of the numerator	The sign of the remainder is not necessarily the same as the sign of the numerator.
Floating-point operations		
Default standard	IEEE 754 standard, rounding to nearest representable value, exceptions disabled by default.	All facilities, operations, and representations guaranteed by the IEEE standard are available in single and double-precision. Modes of operation can be selected dynamically at runtime.
		This is equivalent to thefpmode=ieee_full option in older versions of ARM Compiler.
Unions, enums and structs	S	
Enum packing	Enums are implemented in the smallest integral type of the correct sign to hold the range of the enum values, unlessenum_is_int is specified in C++ mode.	By default enums are implemented as int, with long long used when required.
Signedness of plain bit-	Unsigned.	Signed.
fields	Plain bit-fields declared without either the signed or unsigned qualifiers default to unsigned. Thesigned_bitfields option treats plain bit-fields as signed.	Plain bit-fields declared without either the signed or unsigned qualifiers default to signed. There is no equivalent to either thesigned_bitfields orno_signed_bitfields options.
Misc C		
sizeof(wchar_t)	2 bytes	4 bytes
Misc C++		
C++ library	Rogue Wave Standard C++ Library	LLVM libc++ Library Note
		When the C++ library is used in source code, there is limited compatibility between object code created with ARM Compiler 6 and object code created with ARM Compiler 5. This also applies to indirect use of the C++ library, for example memory allocation or exception handling.

Table 3-6 C and C++ implementation detail differences (continued)

Feature	Older versions of ARM Compiler	ARM Compiler 6
Implicit inclusion	If compilation requires a template definition from a template declared in a header file xyz.h, the compiler implicitly includes the file xyz.cc or xyz.CC.	Not supported.
Alternative template lookup algorithms	When performing referencing context lookups, name lookup matches against names from the instantiation context as well as from the template definition context.	Not supported.
Exceptions	Off by default, function unwinding on withexceptions by default.	On by default in C++ mode.

Related references

- 3.1 Language extension compatibility: keywords on page 3-25.
- 3.2 Language extension compatibility: attributes on page 3-27.
- 3.3 Language extension compatibility: pragmas on page 3-28.
- 3.7 Compatibility of C++ objects on page 3-38.

3.7 Compatibility of C++ objects

The compatibility of C++ objects compiled with ARM Compiler 5 depends on the C++ libraries used.

Compatibility with objects compiled using Rogue Wave standard library headers

ARM Compiler 6 does not support binary compatibility with objects compiled using the Rogue Wave standard library include files.

There are warnings at link time when objects are mixed. L6869W is reported if an object requests the Rogue Wave standard library. L6870W is reported when using an object that is compiled with ARM Compiler 5 with exceptions support.

The impact of mixing objects that have been compiled against different C++ standard library headers might include:

- · Undefined symbol errors.
- Increased code size.
- Possible runtime errors.

If you have ARM Compiler 6 objects that have been compiled with the legacy -stdlib=legacy_cpplib option then these objects use the Rogue Wave standard library and therefore might be incompatible with objects created using ARM Compiler 6.4 or later. To resolve these issues, you must recompile all object files with ARM Compiler 6.4 or later.

Compatibility with C++ objects compiled using ARM Compiler 5

The choice of C++ libraries at link time must match the choice of C++ include files at compile time for all input objects. ARM Compiler 5 objects that use the Rogue Wave C++ libraries are not compatible with ARM Compiler 6 objects. ARM Compiler 5 objects that use C++ but do not make use of the Rogue Wave header files can be compatible with ARM Compiler 6 objects that use libc++ but this is not guaranteed.

ARM recommends using ARM Compiler 6 for building the object files.

Compatibility of arrays of objects compiled using ARM Compiler 5

ARM Compiler 6 is not compatible with objects from ARM Compiler 5 that use operator new[] and delete[]. Undefined symbol errors result at link time because ARM Compiler 6 does not provide the helper functions that ARM Compiler 5 depends on. For example:

```
class Foo
{
public:
    Foo() : x_(new int) { *x_ = 0; }
    void setX(int x) { *x_ = x; }
    ~Foo() { delete x_; }
private:
    int* x_;
};

void func(void)
{
    Foo* array;
    array = new Foo [10];
    array[0].setX(1);
    delete[] array;
}
```

Compiling this with ARM Compiler 5 compiler, armcc, and linking with ARM Compiler 6 linker, armlink, generates linker errors.

```
armcc -c construct.cpp -Ospace -O1 --cpu=cortex-a9
armlink construct.o -o construct.axf
```

This generates the following linker errors:

Error:	L6218E:	Undefined	symbol	aeabi_vec_delete (referred from construct.o).	
Error:	L6218E:	Undefined	symbol	aeabi_vec_new_cookie_nodtor (referred from construct.o).	

To resolve these linker errors, you must use the ARM Compiler 6 compiler, armclang, to compile all C++ files that use the new[] and delete[] operators.

 Note	
Note	

You do not have to specify --stdlib=libc++ for armlink, because this is the default and only option in ARM Compiler 6.4, and later.

Related information

armlink User Guide: --stdlib.

Chapter 4

Migrating ARM syntax assembly code to GNU syntax

Describes how to migrate assembly code from the legacy ARM syntax (used by armasm) to GNU syntax (used by armclang).

It contains the following sections:

- 4.1 Overview of differences between ARM and GNU syntax assembly code on page 4-41.
- *4.2 Comments* on page 4-43.
- 4.3 Labels on page 4-44.
- *4.4 Numeric local labels* on page 4-45.
- *4.5 Functions* on page 4-47.
- *4.6 Sections* on page 4-48.
- 4.7 Symbol naming rules on page 4-49.
- 4.8 Numeric literals on page 4-50.
- *4.9 Operators* on page 4-51.
- *4.10 Alignment* on page 4-52.
- 4.11 PC-relative addressing on page 4-53.
- 4.12 Conditional directives on page 4-54.
- 4.13 Data definition directives on page 4-55.
- 4.14 Instruction set directives on page 4-56.
- 4.15 Miscellaneous directives on page 4-57.
- *4.16 Symbol definition directives* on page 4-58.

4.1 Overview of differences between ARM and GNU syntax assembly code

armasm (for assembling legacy assembly code) uses ARM syntax assembly code.

armclang aims to be compatible with GNU syntax assembly code (that is, the assembly code syntax supported by the GNU assembler, as).

If you have legacy assembly code that you want to assemble with armclang, you must convert that assembly code from ARM syntax to GNU syntax.

The specific instructions and order of operands in your UAL syntax assembly code do not change during this migration process.

However, you need to make changes to the syntax of your assembly code. These changes include:

- The directives in your code.
- The format of labels, comments, and some types of literals.
- Some symbol names.
- The operators in your code.

The following examples show simple, equivalent, assembly code in both ARM and GNU syntax.

ARM syntax

```
; Simple ARM syntax example
; Iterate round a loop 10 times, adding 1 to a register each time.
         AREA ||.text||, CODE, READONLY, ALIGN=2
main PROC
                   w5,#0x64
                                  ; W5 = 100
         MOV
         MOV
                                    W4 = 0
                                  ; W4 = 0
; branch to test_loop
                   test_loop
100p
                                  ; Add 1 to W5
; Add 1 to W4
         ADD
                   w5,w5,#1
         ADD
                   w4,w4,#1
test_loop
         .
CMP
                   w4,#0xa
                                  ; if W4 < 10, branch back to loop
                   loop
         ENDP
         END
```

GNU syntax

```
// Simple GNU syntax example 4.2 Comments on page 4-43
^{\prime\prime} // Iterate round a loop 10 times, adding 1 to a register each time.
        .section .text,"x"
                             // 4.6 Sections on page 4-48
        .balign 4
                              // 4.3 Labels on page 4-44
main:
                              MO\/
                w5,#0x64
       MOV
                w4,#0
       В
                test_loop
                              // branch to test_loop
loop:
       ADD
                w5,w5,#1
                              // Add 1 to W5
       ADD
                w4,w4,#1
                              // Add 1 to W4
test_loop:
       CMP
                w4,#0xa
                              // if W4 < 10, branch back to loop
       BLT
                              // 4.15 Miscellaneous directives on page 4-57
        .end
```

Related references

```
4.2 Comments on page 4-43.
```

- 4.3 Labels on page 4-44.
- 4.4 Numeric local labels on page 4-45.
- 4.5 Functions on page 4-47.
- 4.6 Sections on page 4-48.

- 4.7 Symbol naming rules on page 4-49.
- 4.8 Numeric literals on page 4-50.
- 4.9 Operators on page 4-51.
- 4.10 Alignment on page 4-52.
- 4.11 PC-relative addressing on page 4-53.
- 4.12 Conditional directives on page 4-54.
- 4.13 Data definition directives on page 4-55.
- 4.14 Instruction set directives on page 4-56.
- 4.15 Miscellaneous directives on page 4-57.
- 4.16 Symbol definition directives on page 4-58.

Related information

About the Unified Assembler Language.

4.2 Comments

A comment identifies text that the assembler ignores.

ARM syntax

A comment is the final part of a source line. The first semicolon on a line marks the beginning of a comment except where the semicolon appears inside a string literal.

The end of the line is the end of the comment. A comment alone is a valid line.

For example:

```
; This whole line is a comment; As is this line

myProc: PROC

MOV r1, #16; Load R0 with 16
```

GNU syntax

GNU syntax assembly code provides two different methods for marking comments:

• The /* and */ markers identify multiline comments:

```
/* This is a comment
that spans multiple
lines */
```

• The // marker identifies the remainder of a line as a comment:

```
MOV R0,#16 // Load R0 with 16
```

Related information

GNU Binutils - Using as: Comments.

armasm User Guide: Syntax of source lines in assembly language.

4.3 Labels

Labels are symbolic representations of addresses. You can use labels to mark specific addresses that you want to refer to from other parts of the code.

ARM syntax

A label is written as a symbol beginning in the first column. A label can appear either in a line on its own, or in a line with an instruction or directive. Whitespace separates the label from any following instruction or directive:

```
MOV R0,#16
loop SUB R0,R0,#1 ; "loop" is a label
CMP R0,#0
BGT loop
```

GNU syntax

A label is written as a symbol that either begins in the first column, or has nothing but whitespace between the first column and the label. A label can appear either in a line on its own, or in a line with an instruction or directive. A colon ":" follows the label (whitespace is allowed between the label and the colon):

```
MOV R0,#16
loop: // "loop" label on its own line
SUB R0,R0,#1
CMP R0,#0
BGT loop

MOV R0,#16
loop: SUB R0,R0,#1 // "loop" label in a line with an instruction
CMP R0,#0
BGT loop
```

Related references

4.4 Numeric local labels on page 4-45.

Related information

GNU Binutils - Using as: Labels.

Numeric local labels 4.4

Numeric local labels are a type of label that you refer to by a number rather than by name. Unlike other labels, the same numeric local label can be used multiple times and the same number can be used for more than one numeric local label.

ARM syntax

A numeric local label is a number in the range 0-99, optionally followed by a scope name corresponding to a ROUT directive.

Numeric local labels follow the same syntax as all other labels.

Refer to numeric local labels using the following syntax:

```
%[F|B][A|T]n[routname]
```

Where:

- F and B instruct the assembler to search forwards and backwards respectively. By default, the assembler searches backwards first, then forwards.
- A and T instruct the assembler to search all macro levels or only the current macro level respectively. By default, the assembler searches all macros from the current level to the top level, but does not search lower level macros.
- n is the number of the numeric local label in the range 0-99.
- routname is an optional scope label corresponding to a ROUT directive. If routname is specified in either a label or a reference to a label, the assembler checks it against the name of the nearest preceding ROUT directive. If it does not match, the assembler generates an error message and the assembly fails.

For example, the following code implements an incrementing loop:

```
MOV
                   r4,#1
                                  r4=1
1
                                  Local label
                   r4,r4,#1
         ADD
                                 Increment r4
         CMP
                   r4,#0x5
                                 if r4 < 5...
                                ; ...branch backwards to local label "1"
```

Here is the same example using a ROUT directive to restrict the scope of the local label:

```
routA
                                         Start of "routA" scope
           ROUT
           MOV
                       r4,#1
                                         r4=1
1routA
                                         Local label
           ADD
                       r4,r4,#1
                                         Increment r4
           CMP
                       r4,#0x9
                                         if r4 < 9...
                                         ...branch backwards to local label "1routA" Start of "routB" scope (and therefore end of "routA" scope)
           BLT
                       %b1routA
routB
           ROUT
```

GNU syntax

A numeric local label is a number in the range 0-99.

Numeric local labels follow the same syntax as all other labels.

Refer to numeric local labels using the following syntax:

 $n\{f|b\}$

Where:

- n is the number of the numeric local label in the range 0-99.
- f and b instruct the assembler to search forwards and backwards respectively. There is no default. You must specify one of f or b.

For example, the following code implements an incrementing loop:

```
MOV
                   r4,#1
                                // r4=1
1:
                                   Local label
         ADD
                   r4,r4,#1
                                // Increment r4
```

Non-Confidential

CMP r	4,#0x5 //	if r4 < 5
BLT 1	.b //	branch backwards to local label "1"

_____ Note _____

GNU syntax assembly code does not provide mechanisms for restricting the scope of local labels.

Related references

4.3 Labels on page 4-44.

Related information

GNU Binutils - Using as: Labels.

GNU Binutils - Using as: Local labels.

armasm User Guide: Labels.

armasm User Guide: Numeric local labels.

armasm User Guide: Syntax of numeric local labels.

armasm User Guide: ROUT.

4.5 Functions

Assemblers can identify the start of a function when producing DWARF call frame information for ELF.

ARM syntax

The FUNCTION directive marks the start of a function. PROC is a synonym for FUNCTION.

The ENDFUNC directive marks the end of a function. ENDP is a synonym for ENDFUNC.

For example:

```
myproc PROC
; Procedure body
ENDP
```

GNU syntax

Use the .type directive to identify symbols as functions. For example:

```
.type myproc, "function"
myproc:
  // Procedure body
```

GNU syntax assembly code provides the .func and .endfunc directives. However, these are not supported by armclang armclang uses the .size directive to set the symbol size:

```
.type myproc, "function"
myproc:
  // Procedure body
.Lmyproc_end0:
  .size myproc, .Lmyproc_end0-myproc
```

— Note ———

Functions must be typed to link properly.

Related information

GNU Binutils - Using as: .type.

armasm User Guide: FUNCTION or PROC. armasm User Guide: ENDFUNC or ENDP.

4.6 Sections

Sections are independent, named, indivisible chunks of code or data that are manipulated by the linker.

ARM syntax

The AREA directive instructs the assembler to assemble a new code or data section.

Section attributes within the AREA directive provide information about the section. Available section attributes include the following:

- CODE specifies that the section contains machine instructions.
- READONLY specifies that the section must not be written to.
- ALIGN=n specifies that the section is aligned on a 2^n byte boundary

For example:

AREA mysection, CODE, READONLY, ALIGN=3

Note ———
The ALIGN attribute does not take the same values as the ALIGN direction ALIGN n (the AREA attribute)

The ALIGN attribute does not take the same values as the ALIGN directive. ALIGN=n (the AREA attribute) aligns on a 2^n byte boundary. ALIGN n (the ALIGN directive) aligns on an n-byte boundary.

GNU syntax

The .section directive instructs the assembler to assemble a new code or data section.

Flags provide information about the section. Available section flags include the following:

- a specifies that the section is allocatable.
- x specifies that the section is executable.
- w specifies that the section is writable.
- S specifies that the section contains null-terminated strings.

For example:

```
.section mysection, "ax"
```

Not all ARM syntax AREA attributes map onto GNU syntax .section flags. For example, the ARM syntax ALIGN attribute corresponds to the GNU syntax .balign directive, rather than a .section flag:

```
.section mysection,"ax"
.balign 8
```

Related information

GNU Binutils - Using as: .section. GNU Binutils - Using as: .align. armasm User Guide: AREA.

4.7 Symbol naming rules

ARM syntax assembly code and GNU syntax assembly code use similar, but different naming rules for symbols.

Symbol naming rules which are common to both ARM syntax and GNU syntax include:

- Symbol names must be unique within their scope.
- Symbol names are case-sensitive, and all characters in the symbol name are significant.
- Symbols must not use the same name as built-in variable names or predefined symbol names.

Symbol naming rules which differ between ARM syntax and GNU syntax include:

- ARM syntax symbols must start with a letter or the underscore character "_".
 - GNU syntax symbols must start with a letter, the underscore character "_", or a period ".".
- ARM syntax symbols use double bars to delimit symbol names containing non-alphanumeric characters (except for the underscore):

```
IMPORT ||Image$$ARM LIB STACKHEAP$$ZI$$Limit||
```

GNU syntax symbols do not require double bars:

.global Image\$\$ARM_LIB_STACKHEAP\$\$ZI\$\$Limit

Related information

GNU Binutils - Using as: Symbol Names. armasm User Guide: Symbol naming rules.

4.8 Numeric literals

ARM syntax assembly and GNU syntax assembly provide different methods for specifying some types of numeric literal.

Implicit shift operations

ARM syntax assembly allows immediate values with an implicit shift operation. For example, the MOVK instruction takes a 16-bit operand with an optional left shift. armasm accepts the instruction MOVK x1, #0x40000, converting the operand automatically to MOVK x1, #0x4, LSL #16.

GNU syntax assembly expects immediate values to be presented as encoded. The instruction MOVK x1, #0x40000 results in the following message: error: immediate must be an integer in range [0, 65535].

Hexadecimal literals

ARM syntax assembly provides two methods for specifying hexadecimal literals, the prefixes "&" and "0x".

For example, the following are equivalent:

```
ADD r1, #0xAF
ADD r1, #&AF
```

GNU syntax assembly only supports the "0x" prefix for specifying hexadecimal literals. Convert any "&" prefixes to "0x".

n_base-n-digits format

ARM syntax assembly lets you specify numeric literals using the following format:

n_base-n-digits

For example:

- 2 1101 is the binary literal 1101 (13 in decimal).
- 8 27 is the octal literal 27 (23 in decimal).

GNU syntax assembly does not support the $n_{\text{base-}n\text{-digits}}$ format. Convert all instances to a supported numeric literal form.

For example, you could convert:

```
ADD r1, #2_1101

to:

ADD r1, #13

or:

ADD r1, #0xD
```

Related information

GNU Binutils - Using as: Integers.

armasm User Guide: Syntax of numeric literals.

4.9 Operators

ARM syntax assembly and GNU syntax assembly provide different methods for specifying some operators.

The following table shows how to translate ARM syntax operators to GNU syntax operators.

Table 4-1 Operator translation

ARM syntax operator	GNU syntax operator
:OR:	1
:EOR:	۸
:AND:	&
:NOT:	~
:SHL:	<<
:SHR:	>>
:LOR:	11
:LAND:	&&
:ROL:	No GNU equivalent
:ROR:	No GNU equivalent

Related information

GNU Binutils - Using as: Infix Operators. armasm User Guide: Unary operators. armasm User Guide: Shift operators.

armasm User Guide: Addition, subtraction, and logical operators.

4.10 Alignment

Data and code must be aligned to appropriate boundaries.

For example, The T32 pseudo-instruction ADR can only load addresses that are word aligned, but a label within T32 code might not be word aligned. You must use an alignment directive to ensure four-byte alignment of an address within T32 code.

An alignment directive aligns the current location to a specified boundary by padding with zeros or NOP instructions.

ARM syntax

ARM syntax assembly provides the ALIGN n directive, where n specifies the alignment boundary in bytes. For example, the directive ALIGN 128 aligns addresses to 128-byte boundaries.

ARM syntax assembly also provides the PRESERVE8 directive. The PRESERVE8 directive specifies that the current file preserves eight-byte alignment of the stack.

GNU syntax

GNU syntax assem	ibly provides the	.balign	n directive.	which uses	the same	format as A	ALIGN

Convert all instances of ALIGN n to .balign n.

	Note	
·	11016	

GNU syntax assembly also provides the .align n directive. However, the format of n varies from system to system. The .balign directive provides the same alignment functionality as .align with a consistent behavior across all architectures.

Convert all instances of PRESERVE8 to .eabi_attribute 25, 1.

Related information

GNU Binutils - Using as: ARM Machine Directives.

GNU Binutils - Using as: .align.
GNU Binutils - Using as: .balign.

armasm User Guide: REQUIRE8 and PRESERVE8.

armasm User Guide: ALIGN.

4.11 PC-relative addressing

ARM syntax assembly and GNU syntax assembly provide different methods for performing PC-relative addressing.

ARM syntax

ARM syntax assembly provides the symbol {pc} to let you specify an address relative to the current instruction.

For example:

ADRP x0, {pc}

GNU syntax

GNU syntax assembly does not support the {pc} symbol. Instead, it uses the special dot "." character, as follows:

ADRP x0, .

Related information

GNU Binutils - Using as: The Special Dot Symbol. armasm User Guide: Register-relative and PC-relative expressions.

4.12 Conditional directives

Conditional directives let you specify conditions that control whether or not to assemble a sequence of assembly code.

The following table shows how to translate ARM syntax conditional directives to GNU syntax directives:

Table 4-2 Conditional directive translation

ARM syntax directive	GNU syntax directive
IF	.if
IF :DEF:	.ifdef
IF :LNOT::DEF:	.ifndef
ELSE	.else
ELSEIF	.elseif
ENDIF	.endif

Related information

GNU Binutils - Using as: .if. GNU Binutils - Using as: .else. GNU Binutils - Using as: .elseif. GNU Binutils - Using as: .endif.

armasm User Guide: IF, ELSE, ENDIF, and ELIF.

4.13 Data definition directives

Table 4-3 Data definition directives translation

ARM syntax directive	GNU syntax directive	Description
DCB	.byte	Allocate one-byte blocks of memory, and specify the initial contents.
DCW	.hword	Allocate two-byte blocks of memory, and specify the initial contents.
DCD	.word	Allocate four-byte blocks of memory, and specify the initial contents.
DCQ	.quad	Allocate eight-byte blocks of memory, and specify the initial contents.
SPACE	.space	Allocate a zeroed block of memory.

Related information

GNU Binutils - Using as: .byte. GNU Binutils - Using as: .word. GNU Binutils - Using as: .hword. GNU Binutils - Using as: .quad. GNU Binutils - Using as: .space.

4.14 Instruction set directives

Instruction set directives instruct the assembler to interpret subsequent instructions as either A32 or T32 instructions.

The following table shows how to translate ARM syntax instruction set directives to GNU syntax directives:

Table 4-4 Instruction set directives translation

ARM syntax directive	GNU syntax directive	Description
ARM or CODE32	.arm or .code 32	Interpret subsequent instructions as A32 instructions.
THUMB or CODE16	.thumb or .code 16	Interpret subsequent instructions as T32 instructions.

Related information

GNU Binutils - Using as: ARM Machine Directives. armasm User Guide: ARM or CODE32 directive.

armasm User Guide: CODE16 directive. armasm User Guide: THUMB directive.

4.15 Miscellaneous directives

Miscellaneous directives perform a range of different functions.

The following table shows how to translate ARM syntax miscellaneous directives to GNU syntax directives:

Table 4-5 Miscellaneous directives translation

ARM syntax directive	GNU syntax directive	Description
foo EQU 0x1C	.equ foo, 0x1C	Assigns a value to a symbol. Note the rearrangement of operands.
EXPORT StartHere GLOBAL StartHere	.global StartHere .type StartHere, @function	Declares a symbol that can be used by the linker (that is, a symbol that is visible to the linker). armasm automatically determines the types of exported symbols. However, armclang requires that you explicitly specify the types of exported symbols using the .type directive. If the .type directive is not specified, the linker outputs warnings of the form: Warning: L6437W: Relocation #RELA:1 in test.o(.text) with respect to symbol Warning: L6318W: test.o(.text) contains branch to a non-code symbol symbol.
GET file INCLUDE file	.include file	Includes a file within the file being assembled.
IMPORT foo	.global foo	Provides the assembler with a name that is not defined in the current assembly.
INCBIN	.incbin	Partial support, armclang does not fully support .incbin.
INFO n, "string"	.warning "string"	The INFO directive supports diagnostic generation on either pass of the assembly (specified by n). The .warning directive does not let you specify a particular pass.
ENTRY	armlink entry=location	The ENTRY directive declares an entry point to a program. armclang does not provide an equivalent directive. Use armlinkentry=location to specify the entry point directly to the linker, rather than defining it in the assembly code.
END	.end	Marks the end of the assembly file.

Related information

GNU Binutils - Using as: .type.
GNU Binutils - Using as: .warning.
GNU Binutils - Using as: .equ.
GNU Binutils - Using as: .global.
GNU Binutils - Using as: .include.
GNU Binutils - Using as: .incbin.
armasm User Guide: ENTRY.
armasm User Guide: END.
armasm User Guide: INFO.

armasm User Guide: EXPORT or GLOBAL.

armlink User Guide: --entry.

4.16 Symbol definition directives

Table 4-6 Symbol definition directives translation

ARM syntax directive	GNU syntax directive	Description
LCLA var	No GNU equivalent	Declare a local arithmetic variable, and initialize its value to 0.
LCLL var	No GNU equivalent	Declare a local logical variable, and initialize its value to FALSE.
LCLS var	No GNU equivalent	Declare a local string variable, and initialize its value to a null string.
No armasm equivalent	.set var, 0	Declare a static arithmetic variable, and initialize its value to 0.
No armasm equivalent	.set var, FALSE	Declare a static logical variable, and initialize its value to FALSE.
No armasm equivalent	.set var, ""	Declare a static string variable, and initialize its value to a null string.
GBLA var	.global var	Declare a global arithmetic variable, and initialize its value to 0.
	.set var, 0	
GBLL var	.global var	Declare a global logical variable, and initialize its value to FALSE.
	.set var, FALSE	
GBLS var	.global var	Declare a global string variable, and initialize its value to a null string.
	.set var, ""	
var SETA expr	.set var, expr	Set the value of an arithmetic variable.
var SETL expr	.set var, expr	Set the value of a logical variable.
var SETS expr	.set var, expr	Set the value of a string variable.
foo RN 11	foo .reg r11	Define an alias foo for register R11.
foo QN q5.I32	foo .qn q5.i32	Define an 132-typed alias foo for the quad-precision register Q5.
foo DN d2.I32	foo .dn d2.i32	Define an I32-typed alias foo for the double-precision register D2.

Related information

GNU Binutils - Using as: ARM Machine Directives.

GNU Binutils - Using as: .global. GNU Binutils - Using as: .set.